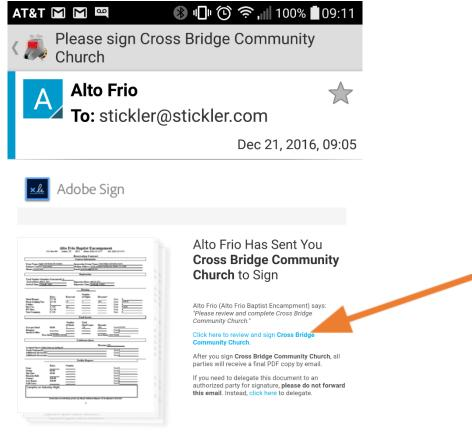
How to Sign a Contract With Adobe Sign

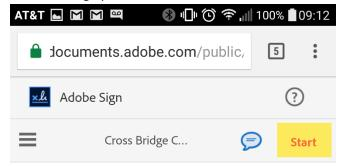
Open the email that you received and click on the link



To ensure that you continue receiving our emails, please add echosign@echosign.com to your address book or safe list.



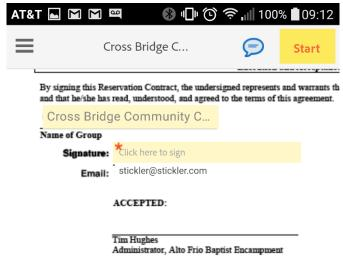
It should bring up the contract in a web browser like this.




Alto Frio Baptist Enca

		1	Reservation Contra
<u> </u>			Contract Information
Event Name: Agape Tra	il Parant (5th Grad	lora)	V
Primary Contact: Amy	v lensen		Sponsoring Group Nat Mailing Address: 2570
Phone: 210-685-6232	OCHOCH		mail jensenf4sa@gmail.
Filone. The see office			Jerioen Todiogridan
			Registration
Total Number Attende			A 11
Arrival Date: April 21,	2017		Departure Date: April
Arrival Time: Friday @	7:00pm	1	Departure Time: Sund
			Housing
			Number
	Rates	Reserved	of Nights
Motel Rooms:	\$75.00		
Dorm Lodging Fee:	\$21.00	24	2
Cabins:	S		
Day Use:	\$ 2.00	24	
RV Sites:	\$21.00		
Tent Camping:	\$ 5.00	_	_
			Food Service
		Number	
	****	of Meals	Meal Count
Cost per Meal:	\$6.00	5	120
Banquet:			

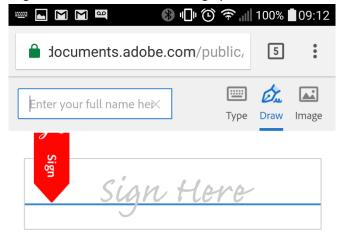
Scroll to the very end of the document where you should see a signature box.

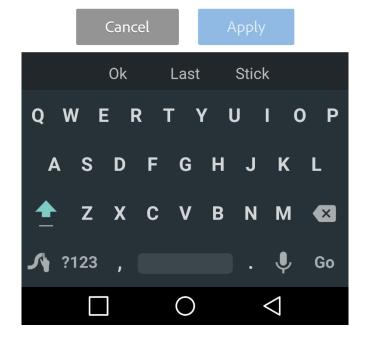


3

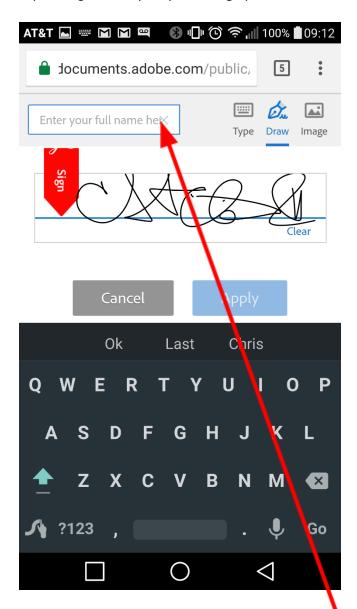


Click on the signature box and it should bring up a window that looks like this:



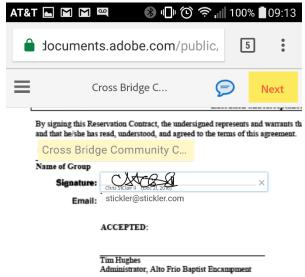


With your finger or a stylus, you can sign your name like this:




You must also fill in your full name in the box above the signature line. Then click "Apply"

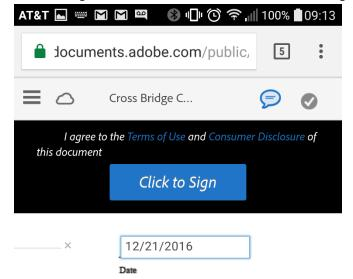
You will get a screen that looks like this:

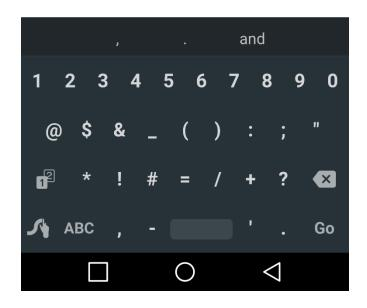


3



Scroll to the right and fill in the date, then click "Click to Sign"





Congratulations! You have just signed your contract!